

Breach Control System


Security and Safety right from the start

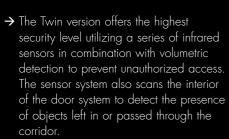




Security and Safety

Right from the start





- → The FlipFlow Twin Extended offers the same features as the "Twin" version, but includes an additional barrier on the nonsecure side. The gate design adds one more layer of security to deter anyone from attempting to enter from the nonsecure side. In proper operation, the gate is closed when there is no pedestrian flow going through the exit and serves as a warning barrier to prevent unauthorized access through the door system.
- → For applications requiring an extremely high volume of throughput, multiple units can be placed side by side to handle peak pedestrian flow. Each individual FlipFlow is controlled separately, so the units not in use can be locked secure and unused during lower volume periods.



Your choice

Different concept for different needs

TWIN

Glass tunnel with 2 pairs of automatic doors and intelligent sensors.



Purpose

Ensures efficient flow of pedestrians (passengers) in one direction only, preventing the return or entry of any unauthorized person from the non-secure side. Optional feature: surveillance of interior space to prevent the passage of objects to the secure side and detect objects left in the passage area.

Use

Effective barrier to separate secure and nonsecure areas. As a border between air-side and land-side as well as transition areas to secure zones.

Your benefits

High security, anti-access system with maximum security features. Compact and transparent design, easily accessible for individuals with disabilities.

Operating modes

- Flow of traffic, open, locked, interlocked, maintenance and cleaning.
- Optional: extended low glass balustrade (rail) corridor with swing gates for increased security and pedestrian control.

SINGLE

→ Glass tunnel with single pair of automatic doors and intelligent sensors.



Purpose

Channels pedestrian flow in one direction with effective anti-return feature. Provides optional static object detection inside the tunnel.

Use

Effective barrier for the separation of secure and non-secure areas; for example as a border between air-side and land-side.

Your benefits

Efficient and economical, anti-access system with high security features. Compact and transparent design, easily accessible for individuals with disabilities.

Operating modes

- ightarrow Flow of traffic, open, locked.
- → Optional: maintenance, cleaning.

WIDE

→ Larger gate with one pair of automatic doors, sensors and lateral guides.



Purpose

Prevents access from non-secure to secure side.

Use

Ideal after baggage claim, exiting customs or used as a secure emergency egress opening.

Your benefits

→ Simple and economic anti-access system, for medium security requirements.

Operating modes

→ Flow of traffic, open, locked.

Key Features:

- → Provides multiple options to conform to desired level of security.
- Allows the reallocation or exclusion of security staff.
- → Easily fits into existing pedestrian exit corridors.
- → Signal interface, allowing remote monitoring and control.
- → User interface for parameter settings, error codes and alarms.
- → Selectable modes for operation, cleaning and maintenance.
- → Integrates with existing TCP/IP networks (optional).

Operating modes:

- Flow: security active, doors on both ends of corridor may be open at the same time for enhanced throughput.
- Interlocked: security active, doors may be open only at one end of the corridor for enhanced security.
- → Locked: out of service / locked and secured.
- Open: security inactive, doors held open for VIP passage, emergency ingress & egress, etc.
- Cleaning / maintenance: security inactive, controlled access provided for service and cleaning personnel only.

Effective flow control

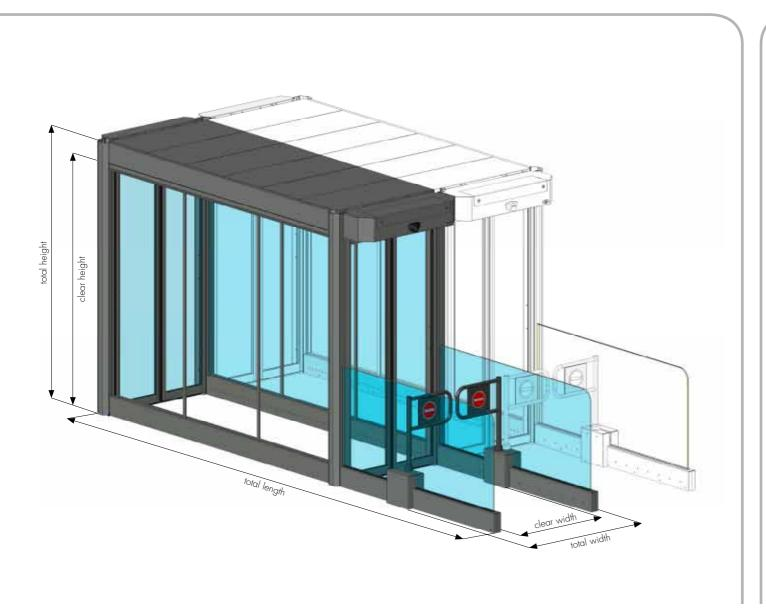
High-volume throughput





Technical

Details and sizes



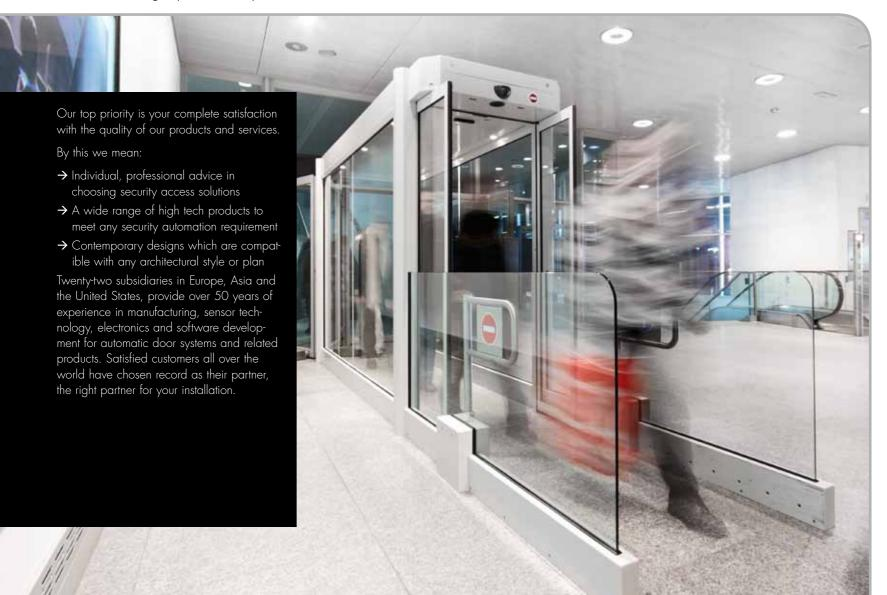
Data

TWIN

ightarrow total length	17'-4"
→ total height	93"
ightarrow total width	48"
→ clear height	85"
ightarrow clear width	35"
Optional	
→ clear width XL	43"
ightarrow clear width XXL	47"
SINGLE	
ightarrow total length	17'-4''
ightarrow total height	93"
ightarrow total width	48"
→ clear height	85"
ightarrow clear width	35"
WIDE	
ightarrow total length	7'-4"
ightarrow total height	93"
ightarrow total width	48"
→ clear height	85"
→ clear width	35"

Our statement

record - the right partner for your needs





Contact

Please contact us for more information:

→ USA

record-USA - 4324 Phil Hargett Court - Monroe, NC 28110

tel.: 800 438-1937 - fax: 704 289-2024

e-mail: info@record-usa.com – web: www.record-usa.com

→ Headquarters

agta record ltd – Allmendstrasse 24 – 8320 Fehraltorf – Switzerland

tel.: +41 44 954 91 91 - e-mail: info@agta-record.com



